

The designations employed and the presentation of material in this information product do not imply the expression of any opinion whatsoever on the part of the Food and Agriculture Organization of the United Nations (FAO) concerning the legal or development status of any country, territory, city or area or of its authorities, or concerning the delimitation of its frontiers or boundaries. The mention of specific companies or products of manufacturers, whether or not these have been patented, does not imply that these have been endorsed or recommended by FAO in preference to others of a similar nature that are not mentioned.

The views expressed in this information product are those of the author(s) and do not necessarily reflect the views

© FAO, 2016

or policies of FAO.

ISBN 978-92-5-109245-3

FAO encourages the use, reproduction and dissemination of material in this information product. Except where otherwise indicated, material may be copied, downloaded and printed for private study, research and teaching purposes, or for use in non-commercial products or services, provided that appropriate acknowledgement of FAO as the source and copyright holder is given and that FAO's endorsement of users' views, products or services is not implied in any way.

All requests for translation and adaptation rights, and for resale and other commercial use rights should be made via www.fao.org/contact-us/licence-request or addressed to copyright@fao.org.

FAO information products are available on the FAO website (www.fao.org/publications) and can be purchased through publications-sales@fao.org.

FAO. 2016. *Identification guide to common sharks and rays of the Caribbean*, by Ramón Bonfil. FishFinder Programme. Rome, Italy.

Supervision: Kim Friedman (FAO, Rome), Raymon Van Anrooy (FAOSLC, Barbados).

Technical editor: Edoardo Mostarda (FAO, Rome).

Colour illustrations, images, graphic design and cover: Emanuela D'Antoni (FAO, Rome).

Technical revision: Nikola Simpson (FAOSLC, Barbados).

This guide was prepared under the "CITES-FAO collaboration on immediate actions in support of the implementation of CITES listings of sharks and manta rays" project and developed in close collaboration with the FishFinder Programme of the Marine and Inland Fisheries Branch, Fisheries Department, Food and Agriculture Organization of the United nations (FAO).

It includes a selection of shark and ray species occurring in the Wider Caribbean Region, that is the waters of the Caribbean Sea, Gulf of Mexico, and the waters of the Atlantic Ocean adjacent thereto. In total, 41 shark and 20 ray species are included. These species were selected because of their relevance to commercial fisheries or vulnerability to exploitation due to their life history characteristics. Of these, 29 shark and 9 ray species are presented in a full species card and depicted with a colour illustration and photo. Short accounts of 12 shark and 11 ray species that are less common in the region and could be misidentified with more common species, are also included.

This guide is intended to help fishery workers collecting catch data in the field in the identification of the sharks and rays they might encounter for the specific purpose of improving the quality of catch and landings data. The guide is expected to be useful also for fisheries inspectors, observers and enforcement officers of the navy, coastguard and customs.


FishFinder Programme, Marine and Inland Fisheries Branch (FIAF). Food and Agriculture Organization of the United Nations, Rome, Italy.


Website: www.fao.org/fishery/fishfinder/en

Email: FishFinder@fao.org

GUIDE TO ORDERS INCLUDED IN THIS GUIDE

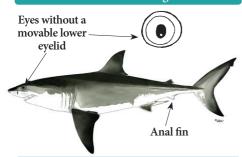
The shark and ray species included in this guide belong to nine Orders and sixteen Families. The species cards are colour coded by Order. The user can check the caught specimen against the guide below and follow the colour code or page numbers to reach the species cards.






HEXANCHIFORMES - Pages 10 and 11

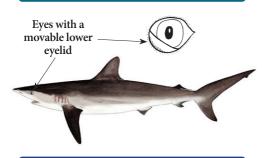
SQUALIFORMES - Pages 12 and 1

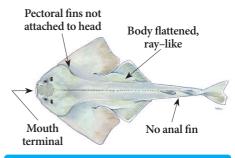




LAMNIFORMES - Pages 14 to 19

ORECTOLOBIFORMES - Pages 20 and 21





CARCHARHINIFORMES - Pages 22 to 58

SQUATINIFORMES - Page 59

Snout with a long, flat, relatively wide rostrum surrounded by large 'teeth' on both sides

Gill slits on underside of body

Body flattened

PRISTIFORMES - Pages 60 and 61

Body flattened, ray-like


Tail slender to stout, with two dorsal fins and a rudimentary caudal fin Body flattened **RHINOBATIFORMES - Pages 62 and 63** Tail thin, mostly long and whip-like, often with serrated sting on root

HOW TO USE THIS GUIDE

Family name

Scientific name and Autorship

FAO name in English, French and Spanish FAO 3-alpha code



CITES listing (see page 9)

Scientific illustration and field marks

Species size: maximum (Max.), male ♂ and female ♀ maturity (Mat.), and birth

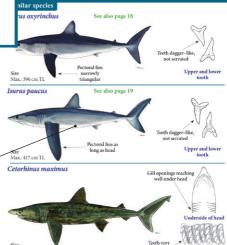
Coloration

Photo of freshly caught specimen

Other helpful details for identification

Bio-ecology, fishing methods and maximum depth

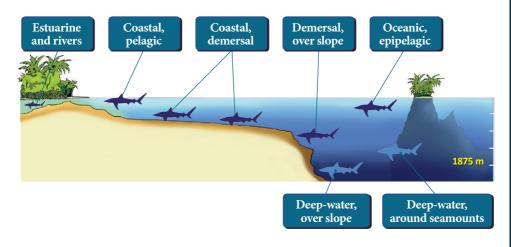
Similar species occurring in the area showing main differences with the species on the left card




Max.: 980 cm TL

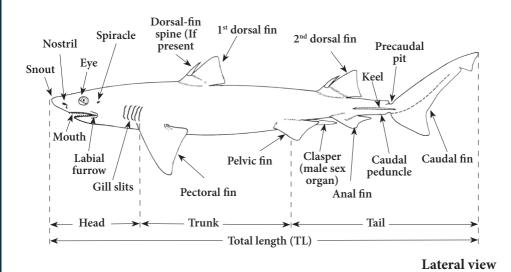
Upper teeth

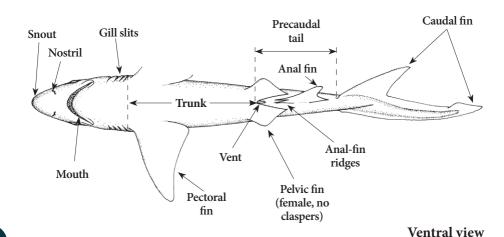
HABITAT

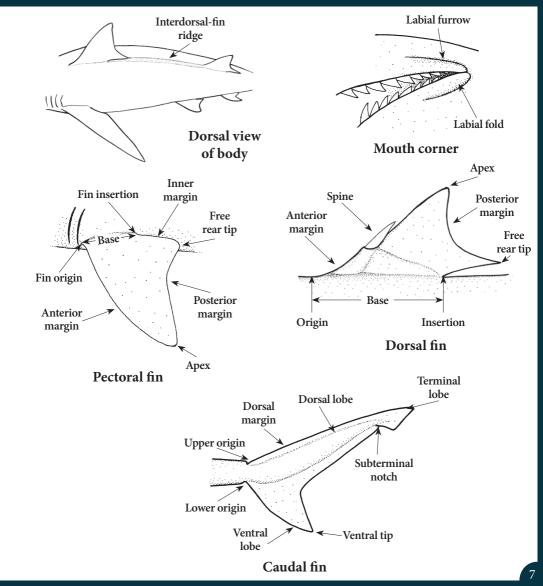




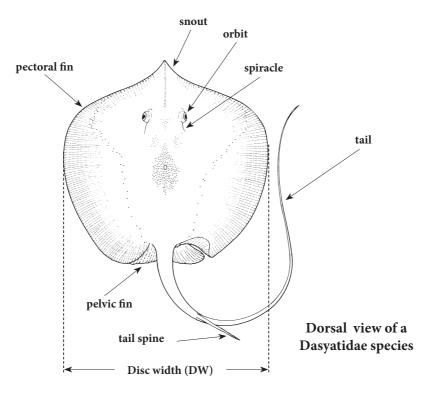
GUIDE OF EXTERNAL TERMINOLOGY OF SHARKS

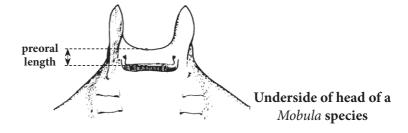






GUIDE OF EXTERNAL TERMINOLOGY OF RAYS





The Convention on International Trade in Endangered Species of Wild Fauna and Flora (CITES) is an international agreement between governments aimed at protecting species of wild fauna and flora from overexploitation through international trade.



A specimen of a CITES-listed species may be imported into or exported

(or re-exported) from a State party to the Convention only if the appropriate document has been obtained and presented for clearance at the port of entry or exit. The species covered by CITES are listed in three Appendices, according to the degree of protection they need.

Appendix I includes species threatened with extinction. Trade in specimens of these species is permitted only in exceptional circumstances (i.e. research).

Appendix II includes species not necessarily threatened with extinction, but in which trade must be controlled in order to avoid utilization incompatible with their survival. Countries will only allow trade in specimens of these species once the Scientific Authority of the State of export has advised that 'such export will not be detrimental to the survival of that species.' These 'non-detriment findings' (NDF's) guarantee that exports of products from listed species covered by the NDF have not harmed wild populations or ecosystems.


Appendix III includes species that are protected in at least one country, which has asked other CITES Parties for assistance in controlling the trade.

HOW TO SAFELY RELEASE SHARKS

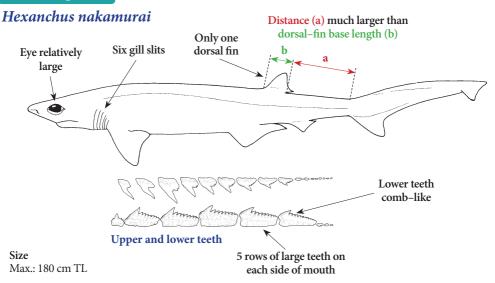
The biological characteristic of sharks and rays render them very vulnerable to heavy exploitation and many species are already considered to be under threat of extinction. Considering this, it is important to ensure that sharks and rays that are released alive, survive the stress of capture and do not die shorty after being released. Also, it is important for fishers to handle and release sharks and rays without risking injury to themselves.

- The first recommendation is to make sure that everyone involved knows his or her role during the release, to increase safety for fish and fishers.
- It is very important to use circle hooks rather than J hooks. Since circle hooks usually embed in the fish's jaw rather than the throat or stomach, they decrease life-threatening injuries.
- Non-stainless steel hooks are also recommended because if left in the fish, they will eventually corrode allowing fish to heal and continue to live healthy lives.
- Minimizing fight times and keeping fish in the water while removing hooks also help to increase survival rates.
- Do not use gaffs to secure sharks, and avoid lifting fish out of the water.
- Use a de-hooking tool if possible. This avoids risk of being bitten during hook removal.
- Resuscitate sharks before release, by pulling them slowly while in the water so that oxygen goes through their gills.


1875 m



Similar species




Heptranchias perlo




11






Squalus mitsukurii Jordan and Snyder, 1903 Shortspine spurdog – Aiguillat épinette Galludo espinilla












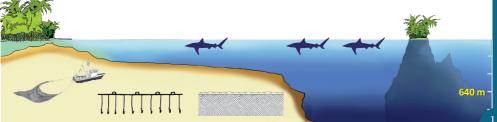


Photo: Oddgeir Alvheim

Size

Max.: 573 cm TL Mat.: ♂ 314 cm TL ♀ 315–400 cm TL

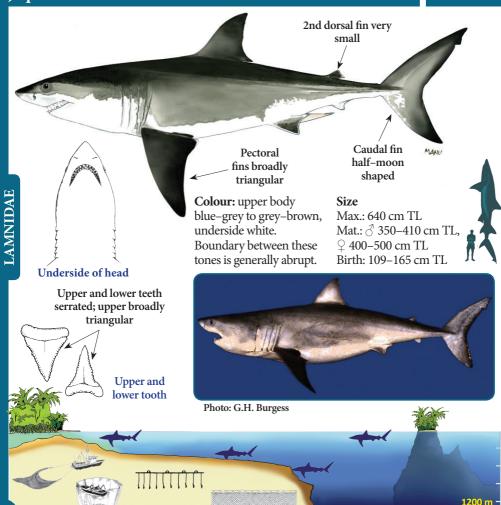
Birth: 114-160 cm TL




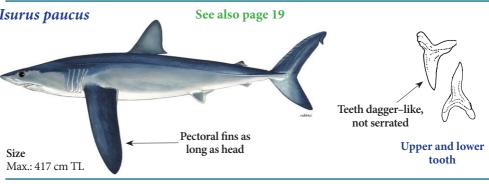
Carcharodon carcharias (Linnaeus, 1758) Great white shark – Grand requin blanc Jaquetón blanco




CITES App. II








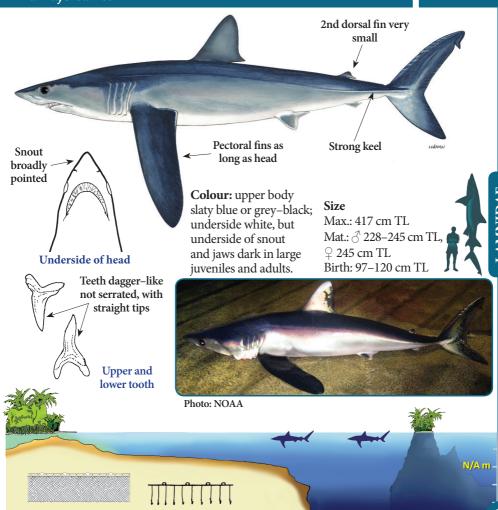







Isurus paucus (Guitart-Manday, 1969) Longfin mako – Petite taupe Marrajo carite






Ginglymostoma cirratum (Bonnaterre, 1788) Nurse shark – Requin-nourrice Gata nodriza









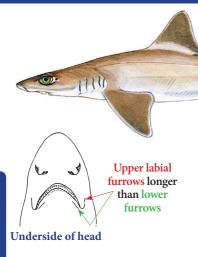


Mustelus canis (Mitchill, 1815)

Dusky smooth-hound - Émissole douce **Boca dulce**



Ventral lobe of caudal fin small and rounded



Dermal denticles on back between dorsal and pectoral fins, with a single cusp

Teeth

Dermal denticle

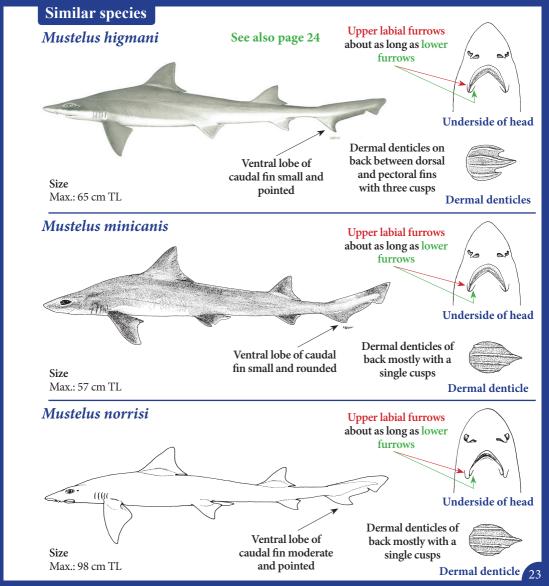
Colour: upper body olive grey or slaty grey, underside yellowish or whitish grey, posterior margin of first dorsal fin white in younger specimens.

Size Max.: 150 cm TL Mat.: ♂ 82 cm TL, ♀ 90 cm TL Birth: 34-39 cm TI




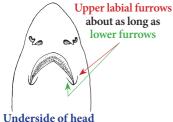


Photo: D. Ross Robertson, www.stri.org/sfgc









Dermal denticles of back mostly with three

cusps

Dermal denticles

Colour: upper body pale grey or bronze, with golden to brassy reflections, underside whitish.

Size Max.: 65 cm TL Mat.: 3 43 cm TL,

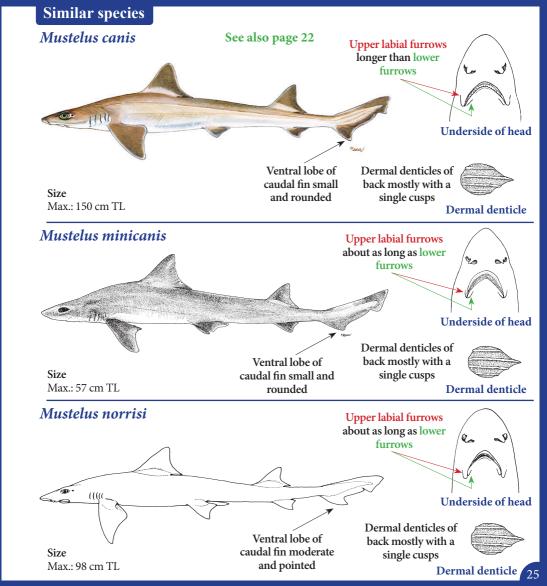
♀ 48 cm TL Birth: 21–24 cm TL





Photo: D. Ross Robertson, www.stri.org/sfgc



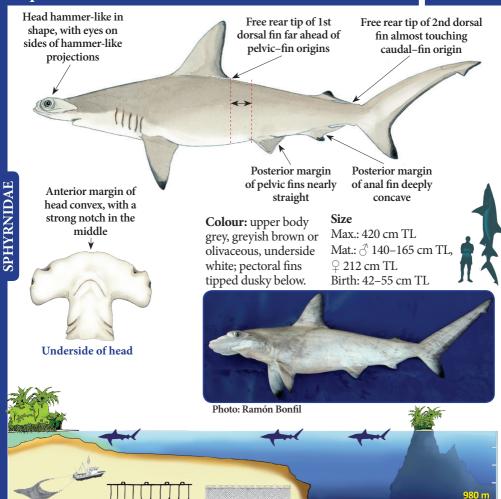


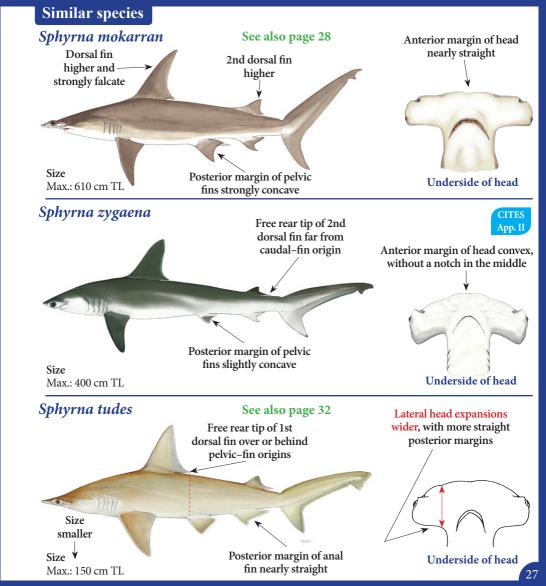
Sphyrna lewini (Griffith and Smith, 1834) Scalloped hammerhead Requin-marteau halicorne – Cornuda común

26





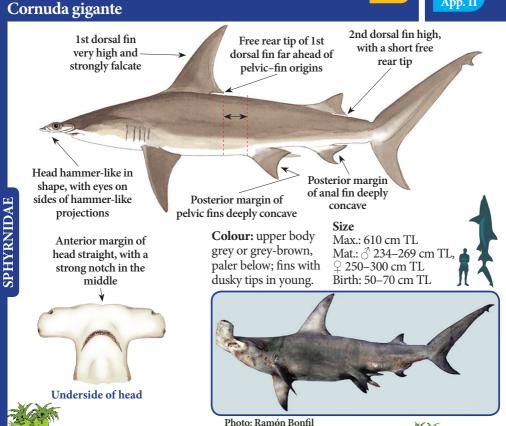


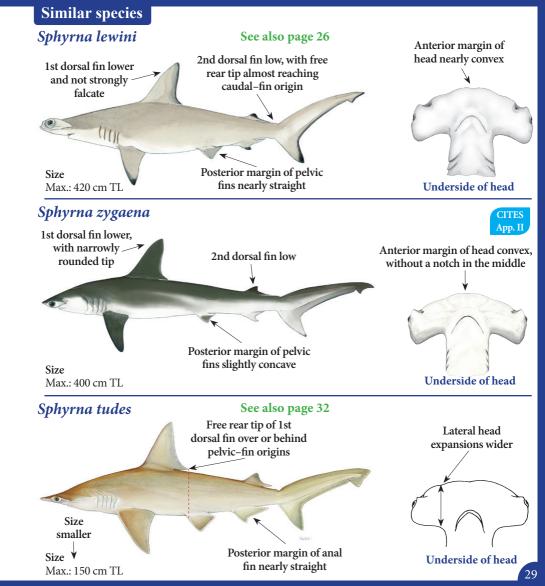


Sphyrna mokarran (Rüppel, 1837) Great hammerhead – Grand requin-marteau

SPK

CITES App. II



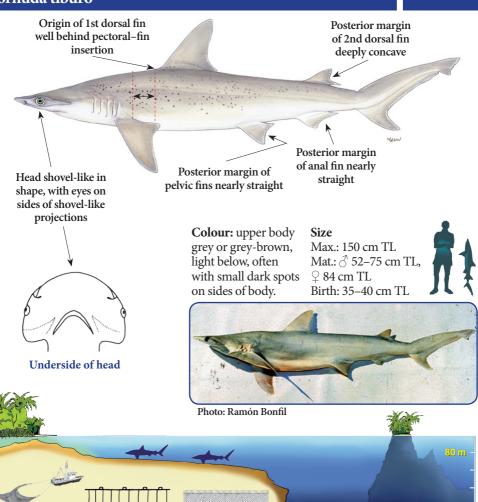


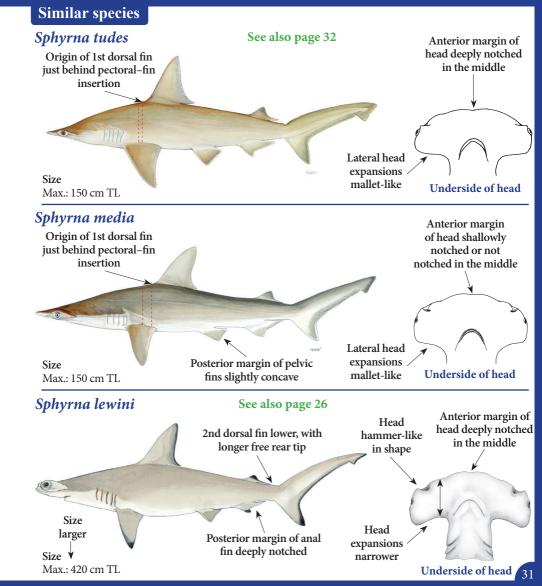
Sphyrna tiburo (Linnaeus, 1758)

SPHYRNIDAE

Bonnethead – Requin-marteau tiburo Cornuda tiburo

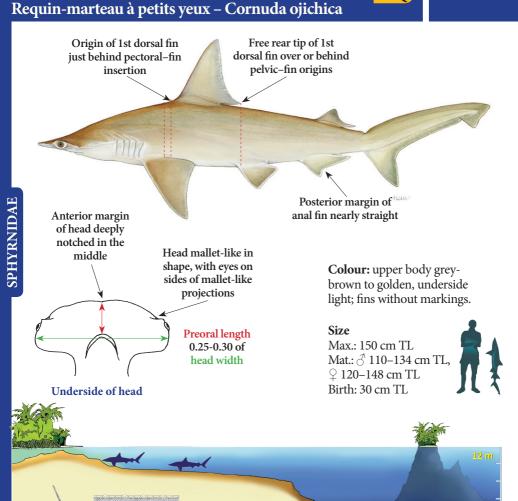
SPJ

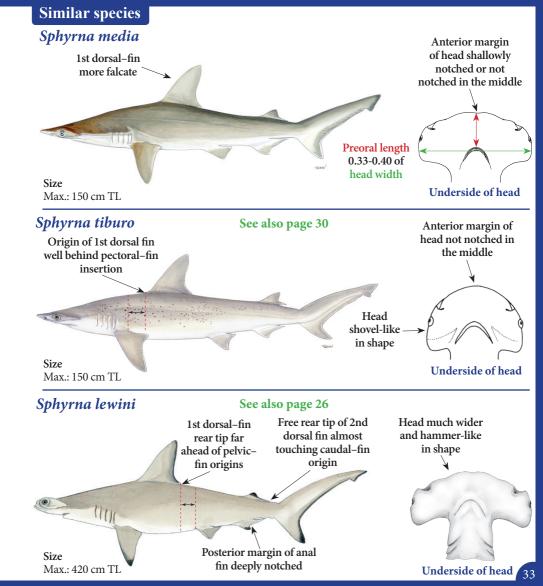




Sphyrna tudes (Valenciennes, 1822) Smalleye hammerhead




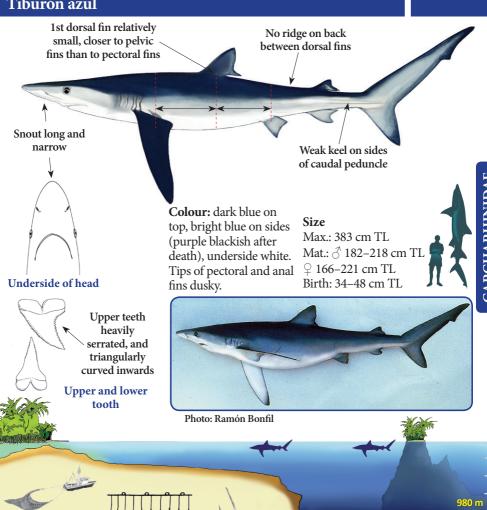






920 m






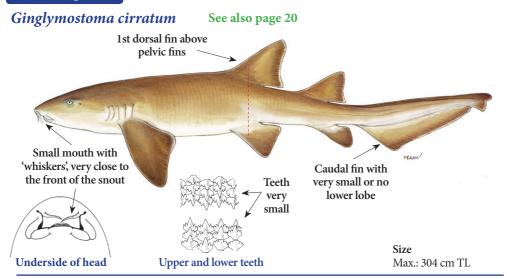
Negaprion brevirostris (Poey, 1868)

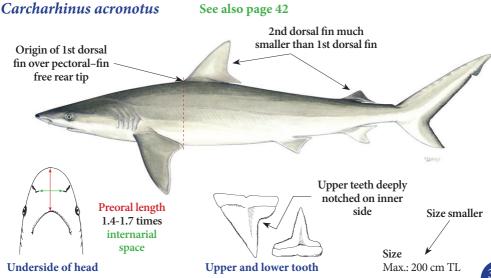
Lemon shark – Requin citron Tiburón galano

36





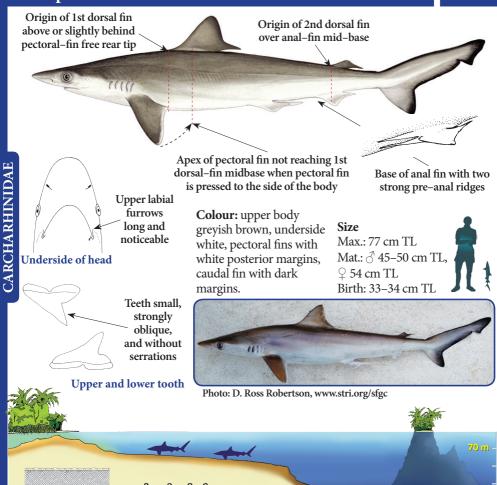


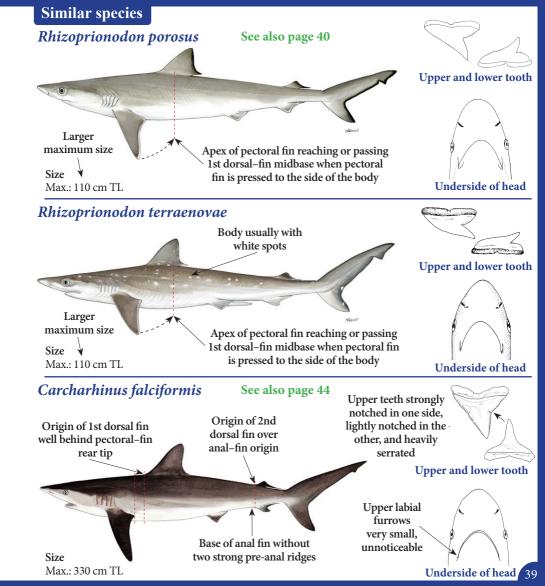


Rhizoprionodon lalandii (Valenciennes, 1839)

Brazilian sharpnose shark – Requin aiguille brésilien Cazón picudo chino

RHL

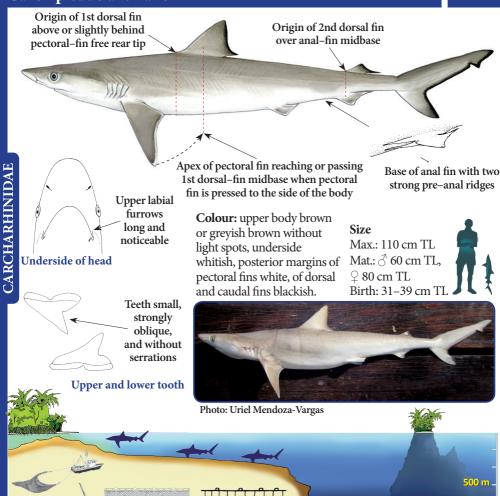




Rhizoprionodon porosus (Poey, 1861)


Caribbean sharpnose shark – Requin aiguille antillais Cazón picudo antillano

RHR



Rhizoprionodon lalandii

See also page 38

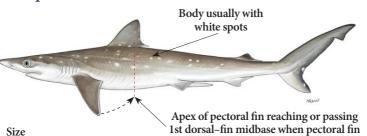




Upper and lower tooth



Rhizoprionodon terraenovae



Upper and lower tooth



is pressed to the side of the body

Carcharhinus falciformis

Max: 110 cm TL

Max.: 330 cm TL

See also page 44 Origin of 1st dorsal fin Origin of 2nd well behind pectoral-fin dorsal fin over rear tip anal-fin origin Base of anal fin without Size two strong pre-anal ridges

Upper teeth strongly notched in one side, lightly notched in the other, and heavily serrated

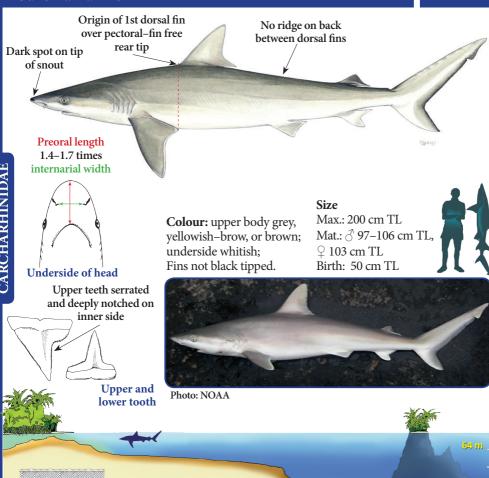
Upper and lower tooth

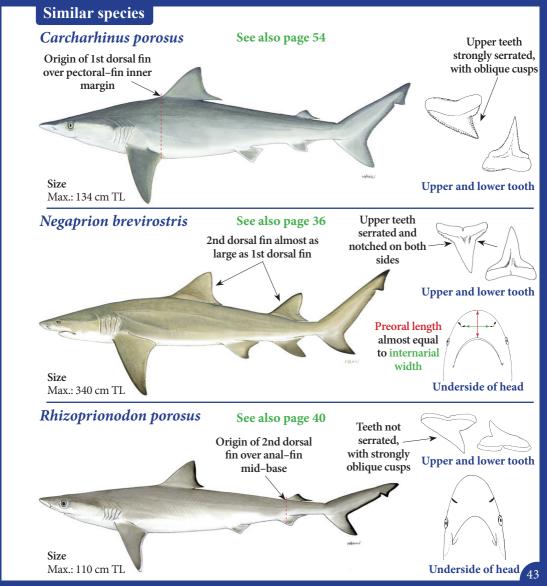
Upper labial furrows very small, unnoticeable



Carcharhinus acronotus (Poey, 1860) Blacknose shark – Requin nez noir Tiburón amarillo







Silky shark – Requin soyeux Tiburón jaquetón

FAL

2nd dorsal fin very low,

and with very long inner

margin and free rear tip



Colour: upper body nearly black to dark grey or brown grey; lower body whitish. Pectoral fins black-tipped underneath, pelvic fins often dusky but not black-tipped.

Size Max.: 330 cm TL

A ridge on back

between dorsal fins

Mat.: ♂ 215–225 cm TL, ♀ 232–246 cm TL

Birth: 76 cm TL



Upper teeth strongly notched in one side. lightly notched in the other, with heavily serrated cusps and large serrations on bases



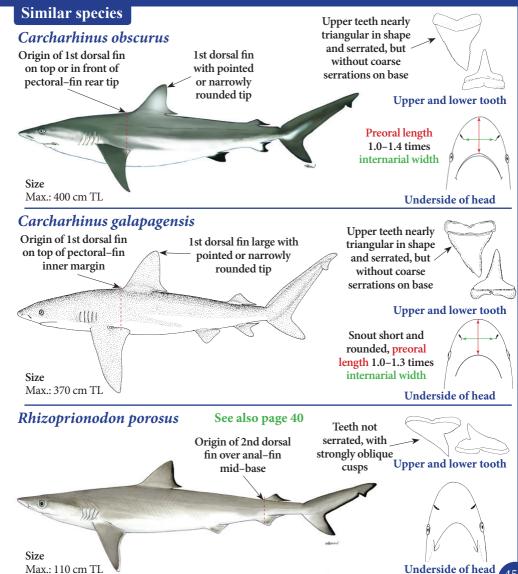


Photo: Ramón Bonfil

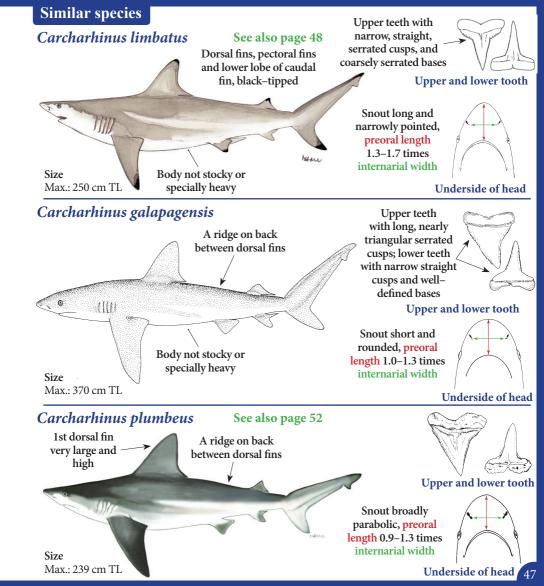
Upper and

lower tooth

SARCHARHINIDAE



Carcharhinus leucas (Valenciennes, 1839) Bull shark - Requin bouledogue CCE Tiburón sarda 2st dorsal fin large Origin of 1st dorsal fin No ridge on back and triangular, its on top of just behind between dorsal fins origin on top or in pectoral-fin insertion front of anal-fin origin CARCHARHINIDAE Snout very short and broadly rounded, preoral Body stocky length 0.7-1.0 times Size internarial width Colour: upper body Max.: 340 cm TL greyish, belly whitish; Mat.: ♂ 157–226 cm TL, tips and edges of fins ♀ 180-230 cm TL dusky to black in very Birth: 56-81 cm TL young individuals. Underside of head Teeth heavily serrated; uppers broadly triangular, lowers with poorly defined bases Upper and lower tooth Photo: Ramón Bonfil




Carcharhinus limbatus (Valenciennes, 1839) Blacktip shark - Requin bored CCL Tiburón macuira 1st dorsal fin relatively Origin of 1st dorsal fin No ridge on large and falcate, with on top of just behind back between pointed or narrowly pectoral-fin insertion dorsal fins rounded tip Snout relatively long resour and narrowly pointed, CARCHARHINIDAE preoral length 1.3-1.7 times internarial width Colour: upper body Size grey or grey-brown, Max.: 250 cm TL underside white; dorsal Mat.: ♂ 55–72 cm TL, fins, pectoral fins, pelvic fins and lower lobe of ♀ 120-190 cm TL Birth: 55-72 cm TL caudal fin, black-tipped. Underside of head Upper teeth with narrow, straight, serrated cusps, and coarsely serrated bases Upper and lower tooth Photo: Ramón Bonfil

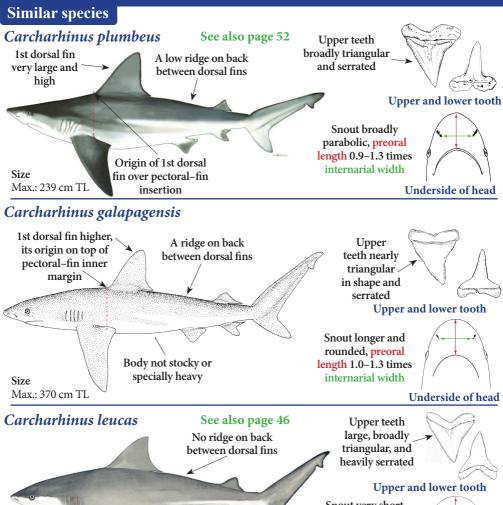
Similar species Snout long and Carcharhinus brevipinna narrowly pointed, preoral length 1st dorsal fin relatively 1.5-1.8 times small, its origin over internarial width pectoral-fin rear tips Underside of head Upper and lower teeth with fine serrations and very similar in size and shape Anal fin black-tipped Size Upper and lower tooth Max.: 278 cm TI Carcharhinus falciformis See also page 44 Snout shorter, preoral length Origin of 1st dorsal 2nd dorsal fin very A ridge on 1.2-1.6 times fin well behind low, and with very back between internarial width pectoral-fin rear tip long inner margin dorsal fins and free rear tip Underside of head Upper teeth strongly notched in Dorsal fins, pelvic fins one side and lower lobe of caudal Size fin without black tips Max : 330 cm TL Upper and lower tooth Carcharhinus perezi See also page 50 Snout short and Origin of 1st dorsal fin rounded, preoral over or slightly anterior length 1.0-1.1 times A ridge on back to pectoral-fin free internarial width between dorsal fins rear tip Underside of head Upper teeth serrated and notched on both sides Size Max.: 295 cm TI Upper and lower tooth 49

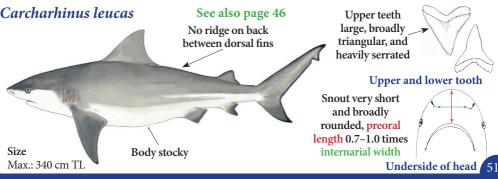
Carcharhinus perezi (Poey, 1876)

Caribbean reef shark – Requin de récif Tiburón coralino








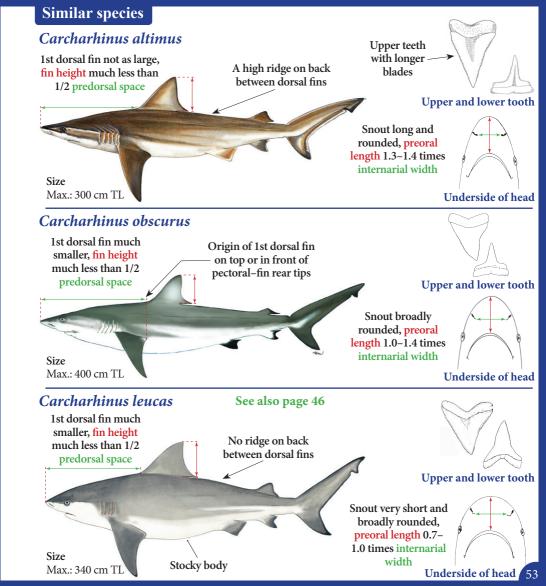


Carcharhinus plumbeus (Nardo, 1827) Sandbar shark – Requin gris Tiburón trozo Origin of 1st dorsal fin over pectoral-fin






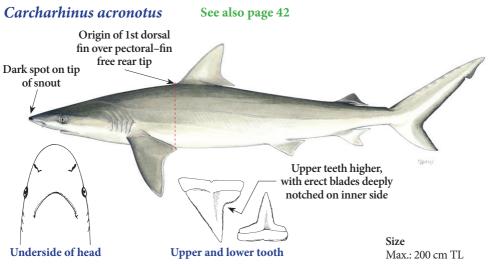
CARCHARHINIDAE

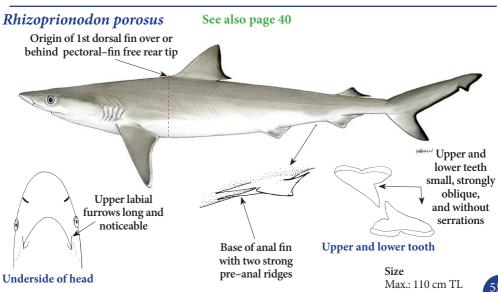


Carcharhinus porosus (Ranzani, 1839) Smalltail shark – Requin tiqueue Tiburón poroso










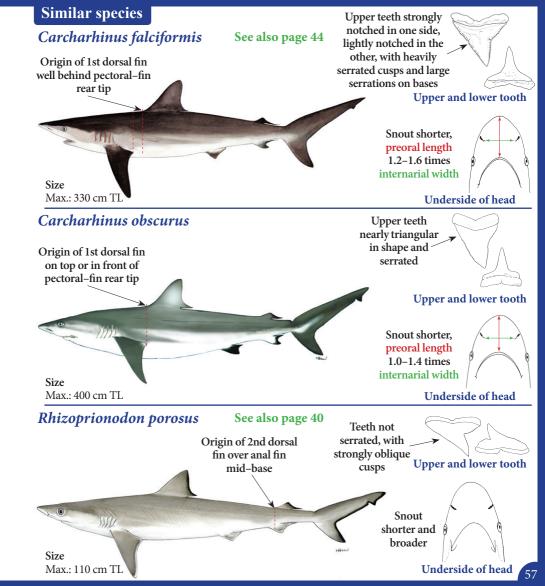
Carcharhinus signatus (Poey, 1868)

Night shark – Requin de nuit Tiburón nocturno



600 m

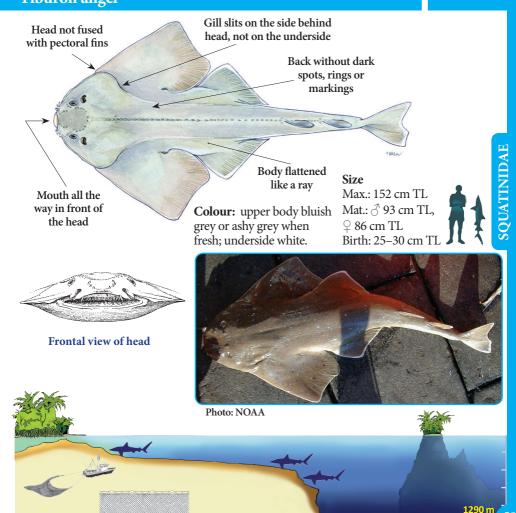




Carcharhinus longimanus (Poey, 1861) CITES Oceanic whitetip shark - Requin océanique OCS App. II Tiburón oceánico A low ridge on Black spots, 1st dorsal fin very large, back between all fading in broadly rounded, with dorsal fins adults white blotches on tip Lower lobe of caudal fin often with white Snout short. blotch broadly rounded preoral length Pectoral fins very long, CARCHARHINIDAE 1.0 to 1.1 times 19-29% of TL, broad and internarial width broadly rounded, with Size white blotches on tips Max.: 395 cm TL Mat.: 3 175–198 cm TL, Colour: upper body dark grey to brown, ♀ 180-200 cm TL underside whitish. Birth: 60-65 cm TL Underside of head Upper teeth large, triangular and coarsely serrated Upper and lower tooth Photo: NOAA 1082 m

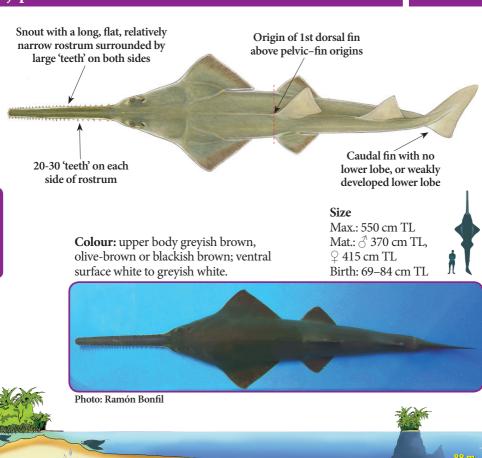
58









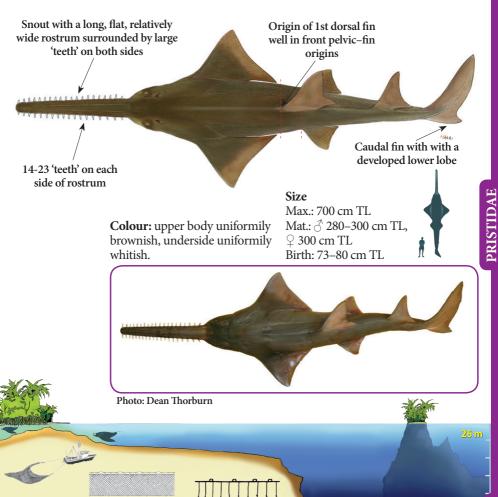


Pristis pristis (Linnaeus, 1758)

Common sawfish – Poisson–scie commun Pez sierra común

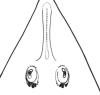
RPR







Rostral cartilage not expanded near tip




Dorsal view of head

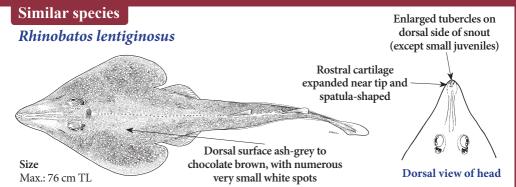
Colour: upper body olive grey to brown or reddish, with darker brown blotches occasionally present, and cream coloured spots about equal to eye diameter; underside pale yellowish.

Size Max.: 100 cm TL Mat.: ♂ 55 cm TL, ♀ 58 cm TL Birth: 20 cm TL











See also page 60

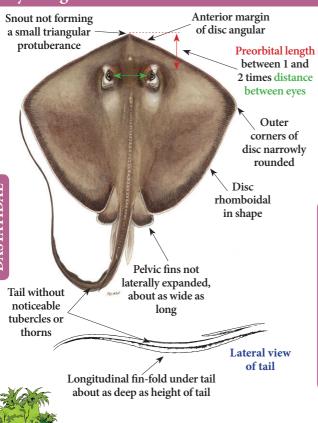


Size Max.: 550 cm TL



Dasyatis americana Hildebrand and Schroeder, 1928 Southern stingray – Pastenague américaine Raya látigo americana

RDA



Colour: upper body light brown, grey, or olive, with pale spot on midline of snout in front of eyes. Underside white with grey or brown margins.

Size

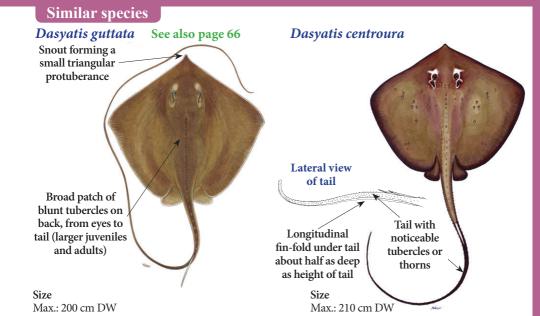
Max.: 150 cm DW Mat.: ♂ 51 cm DW, ♀ 75–80 cm DW Birth: 17–18 cm DW



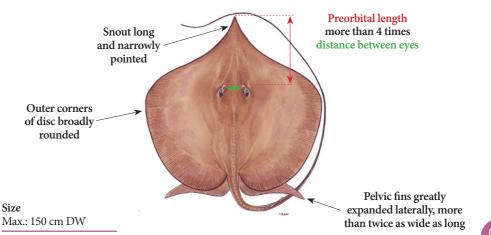


Photo: D. Ross Robertson



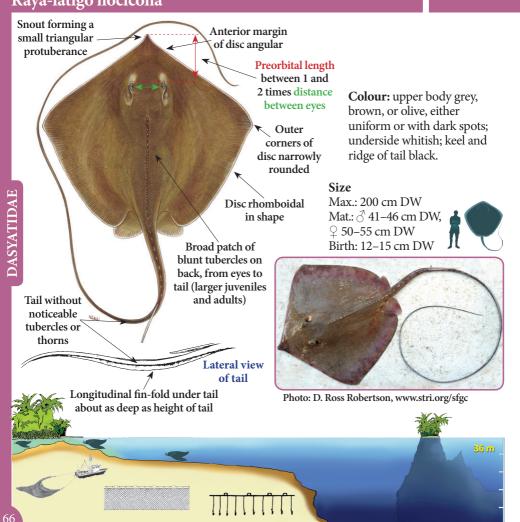


Dasyatis geijskesi

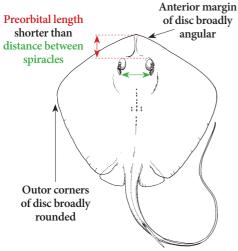


Dasyatis guttata (Bloch and Schneider, 1801) Longnose stingray – Pastenague longnez Raya-látigo hocicona

RDU



Dasyatis say

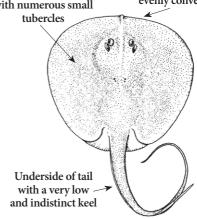


Size

Max.: 100 cm DW

Himantura schmardae

Dorsal surface uniformly covered with numerous small Anterior margin of disc nearly straight or evenly convex



Size

Max.: 120 cm DW

Pteroplatytrygon violacea

Dorsal surface nearly naked

Underside of tail with a high fin-fold, usually

Size

Max.: 80 cm DW

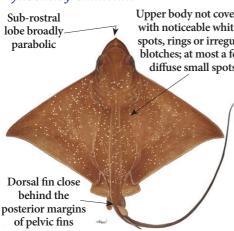


Aetobatus narinari (Euphrasen, 1790) Spotted eagle ray – Aigle de mer leopard MAE Chucho pintado A narrowly parabolic Disc rhomboidal or subrostral lobe in diamond-shaped front of head Colour: upper body grey to brown, with variable whitish spots (rounded, elliptical, or annular); underside white. Size Max.: 230 cm DW Mat.: ♂ 100-115 cm DW, ♀ 150–160 cm DW A small dorsal Birth: 18-36 cm DW fin between the pelvic fins Head elevated from disc Dental plate with a single series of large teeth Eyes and spiracles Lateral view on sides of head of head Photo: D. Ross Robertson

Myliobatis freminvillii

Myliobatis goodei

See also page 70



Upper body not covered with noticeable whitish spots, rings or irregular blotches; at most a few diffuse small spots

Teeth

Sub-rostral lobe broadly arched and short

Upper body uniformly chocolate brown to greyish, not covered with whitish spots, rings or irregular blotches



Dental plate with more than 1, usually 7 rows of teeth

Size

Max: 86 cm DW

Dental plate with more than 1, usually 7 rows of teeth

Size

Max: 99 cm DW



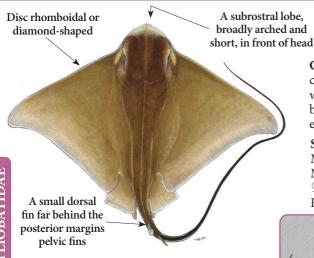
Gymnura micrura

Head not elevated and Disc extremely differentiated from disc wide, at least Eyes and 1.5 times wider spiracles on than long dorsal side Education ... Tail without any serrated An extremely spines

Size

Max: 120 cm DW

small tail



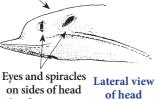
Colour: upper body uniformly chocolate brown to greyish, without spots; underside brownish white with dusky edges on disc.

Size

Max.: 99 cm DW Mat.: ♂ 45 cm DW, ♀ N/A Birth: N/A



Head elevated from disc








Teeth



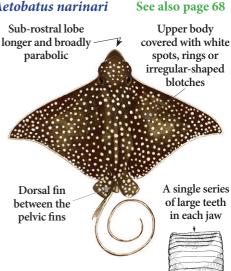
Photo: www.boldystems.org



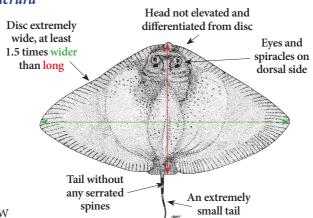
Myliobatis freminvillii



Aetobatus narinari



Gymnura micrura



Size

Max.: 230 cm DW


Size

Max: 120 cm DW

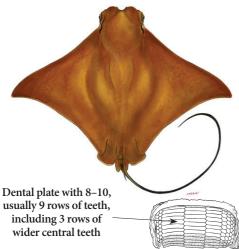
Teeth

Rhinoptera bonasus (Mitchill, 1815) Cownose ray – Mourine américaine Mancha

MRB



Rhinoptera brasiliensis



Size

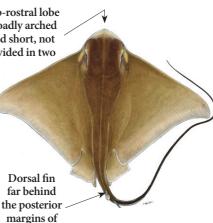
Max.: 102 cm DW

Teeth

Myliobatis goodei

Sub-rostral lobe broadly arched and short, not divided in two





Size

Max.: 99 cm DW

pelvic fins

Myliobatis freminvilii

Sub-rostral lobe narrowly parabolic, not divided in two

Dorsal fin behind the posterior margins of pelvic fins

Size Max.: 86 cm DW

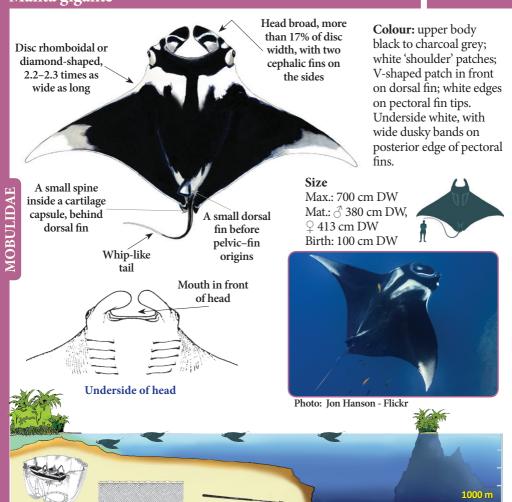
Upper body covered with faint small light spots



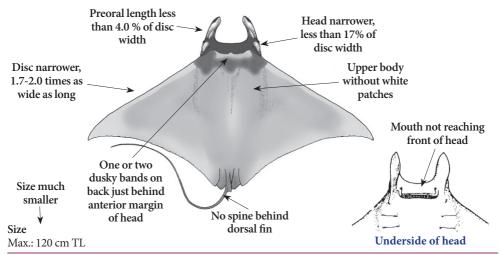
Manta birostris (Walbaum, 1792) Giant manta – Mante géante Manta gigante

RMB

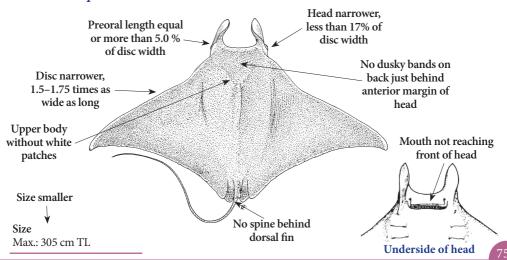
CITES App. II



Mobula hypostoma



Mobula tarapacana



SHARK SPECIES INCLUDED IN THE GUIDE

Order	Family HEXANCHIDAE		
HEXANCHIFORMES	Hexanchus griseus - Bluntnose sixgill shark	Pag. 10	
0.1	Family SQUALIDAE		
Order	Squalus cubensis - Cuban dogfish	Pag. 12	
SQUALIFORMES	Squalus mitsukurii - Shortspine spurdog	Pag. 13	
	Family ALOPIIDAE		
Order LAMNIFORMES	Alopias superciliosus - Bigeye thresher	Pag. 14	
	Alopias vulpinus - Thresher	Pag. 15	
	Family LAMNIDAE		
	Carcharodon carcharias - Great white shark	Pag. 16	
	Isurus oxyrinchus - Shorfin mako	Pag. 18	
	Isurus paucus - Longfin mako	Pag. 19	
	Family GINGLYMOSTOMATIDAE		
Order	Ginglymostoma cirratum - Nurse shark	Pag. 20	
ORECTOLOBIFORMES	Family RHINCODONTIDAE		
	Rhincodon typus - Whale shark	Pag. 21	
Family TRIAKIDAE			
	Mustelus canis - Dusky smooth-hound	Pag. 22	
	Mustelus higmani - Smalleye smooth-hound	Pag. 24	
	Family SPHYRNIDAE		
	Sphyrna lewini - Scalloped hammerhead	Pag. 26	
Order	Sphyrna mokarran - Great hammerhead	Pag. 28	
CARCHARHINIFORMES	Sphyrna tiburo - Bonnethead	Pag. 30	
	Sphyrna tudes - Smalleye hammerhead	Pag. 32	
	Family CARCHARHINIDAE		
	Galeocerdo cuvier - Tiger shark	Pag. 34	
	Prionace glauca - Blue shark	Pag. 35	
6	Negaprion brevirostris - Lemon shark	Pag. 36	

	Rhizoprionodon lalandii - Brazilian sharpnose	Pag. 38	
	Rhizoprionodon porosus - Caribbean sharpnose	Pag. 40	
	Carcharhinus acronotus - Blacknose shark	Pag. 42	
	Carcharhinus falciformis - Silky shark	Pag. 44	
	Carcharhinus leucas - Bull shark	Pag. 46	
Order	Carcharhinus limbatus - Blacktip shark	Pag. 48	
CARCHARHINIFORMES	Carcharhinus perezi - Caribbean reef shark	Pag. 50	
5	Carcharhinus plumbeus - Sandbar shark	Pag. 52	
	Carcharhinus porosus - Smalltail shark	Pag. 54	
	Carcharhinus signatus - Oceanic whitetip shark	Pag. 56	
	Carcharhinus longimanus - Blacktip shark	Pag. 58	
Order	Family SQUATINIDAE		
SQUATINIFORMES	Squatina dumeril - Sand devil	Pag. 59	
RAY SPECIES INCLUDED IN THE GUIDE			
Order PRISTIFORMES	Family PRISTIDAE		
	Pristis pectinata - Smalltooth sawfish	Pag. 60	
	Pristis pristis - Common sawfish	Pag. 61	
Order	Family RHINOBATIDAE		
RHINOBATIFORMES	Rhinobatos percellens - Chola guitarfish	Pag. 62	
	Family DASYATIDAE		
Order MYLIOBATIFORMES	Dasyatis americana - Southern stingray	Pag. 64	
	Dasyatis guttata - Longnose stingray	Pag. 66	
	Family MYLIOBATIDAE		
	Aetobatus narinari - Spotted eagle ray	Pag. 68	
	Myliobatis goodei - Southern eagle ray	Pag. 70	
	Family RHINOPTERIDAE		
	Rhinoptera bonasus - Cownose ray	Pag. 72	
	Family MOBULIDAE		
	Manta birostris - Giant manta	Pag. 74	

This identification guide includes a selection of shark and ray species occurring in the Wider Caribbean Region, that is the waters of the Caribbean Sea, Gulf of Mexico, and the waters of the Atlantic Ocean adjacent thereto. In total, 41 shark and 20 ray species are included. These species were selected because of their relevance to commercial fisheries or vulnerability to exploitation due to their life history characteristics. Of these, 29 shark and 9 ray species are presented in a full species card and depicted with a colour illustration and photo. Short accounts of 12 shark and 11 ray species that are less common in the region and could be misidentified with more common species, are also included.

This guide is intended to help fishery workers collecting catch data in the field in the identification of the sharks and rays they might encounter for the specific purpose of improving the quality of catch and landings data. The guide is expected to be useful also for fisheries inspectors, observers and enforcement officers of the navy, coastguard and customs.

